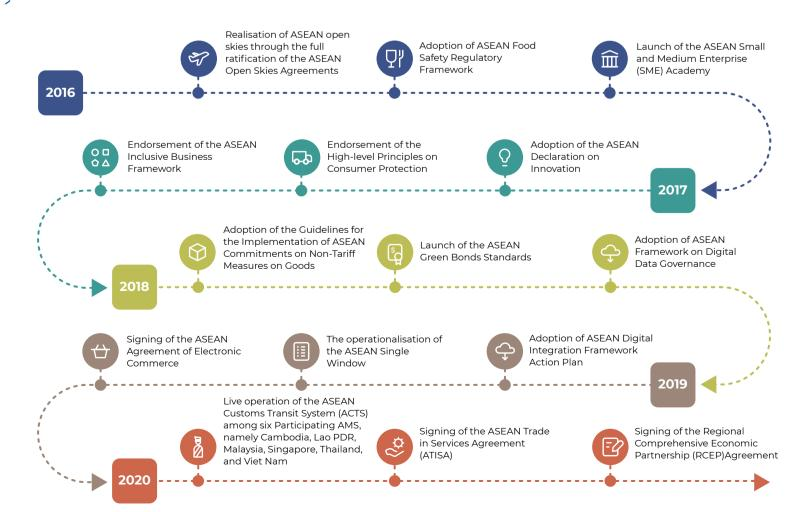
# **HIGHLIGHTS OF ASEAN ECONOMIC INTEGRATION** 2016 - 2020



# **OVERALL IMPLEMENTATION STATUS** 54.1% Completed In progress 9.2% Not started

# **KEY OUTPUTS**



# **KEY PERFORMANCE INDICATORS**



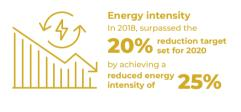
# **♦ Intra-ASEAN trade**

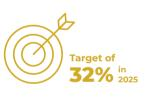


# The International visitor arrival



# **○** Energy intensity reduction





# S Intra-ASEAN FDI inflows



### Doing business in ASEAN

#### Time required to start a business (median)

24.5	$\longrightarrow$	14.5	
days		days	
2017		2020	Source: The World Bank

#### ☐ Digital connnectivity



**Strengthen ASEAN** 

**Centrality and Resilience** 

# **KEY MESSAGES**





Better response to **CROSS-CUTTING** ISSUES



Embark on broader and more meaninaful **ENGAGEMENTS** 



Use past LESSONS to inform future directions



EMBRACE and ADAPT to new developments and trends

## RECOMMENDATIONS





Develop consolidated

for cross cutting issues


Adopt a Community-wide

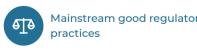
strategy on 4IR and

digital transformation

implementation frameworks













through dialogue and

Keep ahead of emerging issues













