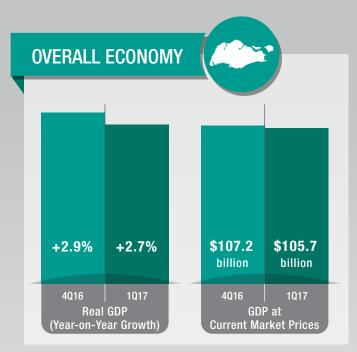
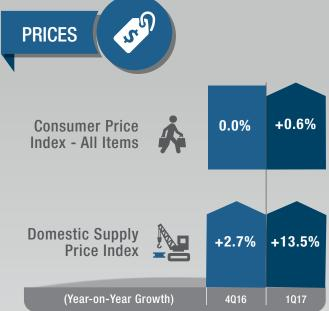

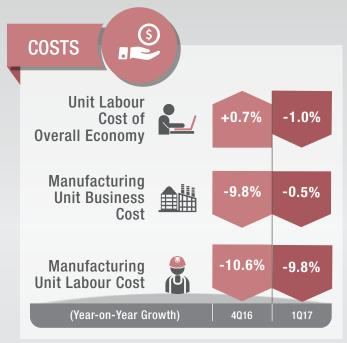
MAIN INDICATORS OF THE SINGAPORE ECONOMY











| SERVICES TRADE | | | |
|----------------|-------------|-------|-------|
| Services Exp | orts 💮 | +3.1% | +3.9% |
| Services Imp | orts | +3.7% | +4.6% |
| (Year-on-Y | ear Growth) | 4Q16 | 1017 |